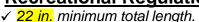


Carefully Release Short California Halibut

And You Can Greatly Increase Their Chance of Survival

Recreational Regulations



- ✓ 2 fish bag and possession limit north of Pt. Sur, Monterey County
- ✓ **5 fish** bag and **possession** limit south of Pt. Sur, Monterey County

The 22 in. minimum size limit protects immature CA Halibut from fishery take.

No more than **one** daily bag limit may be taken or possessed by any one person, regardless of whether the fish are fresh, frozen, or otherwise preserved. See CCR Title 14 sections 1.17, 7.00, 7.50(a), 27.60(c) and 195. For more information see: **www.wildlife.ca.gov/regions/marine**.

Best methods for handling short Halibut:

If the Halibut is obviously undersize (AKA a 'shaker') and does not need to be measured:

- Leave the fish in the water or dangling over the water, and shake the fish off the hook. If necessary, hold the leader line and use pliers to unhook the fish without touching it.
- If handling the fish is necessary to remove the hook, gently clamp down on the gill cover with one hand. Remove the hook using your other hand, while the fish is held over the side of the boat.



If the Halibut is close to the minimum size and it must be brought onboard to be measured:

- Wet your net/measuring device/hands/cloth before handling the fish.
- Use a soft, knotless landing net with small-mesh and avoid contact with the deck.
- Handle the fish by supporting both the head and tail. Place the fish *on top of* the measuring device.
- Ease the fish back into the water if it is short.



Kristine Lesyna (San Francisco Bay) Environmental Scientist <u>Kristine.Lesyna@wildlife.ca.gov</u> (707) 415-6131

What to avoid when handling short Halibut:

 Do not allow the fish to come into contact with the deck or any other rough surface. This can cause boat rash, which makes the fish more susceptible to infection.



• Do **not** let fingers or pliers come into contact with the gills.

Tip: If the Halibut is gut-hooked, cut the leader line and leave the hook. Attempts at hook removal may increase the chance of death. However. if the Halibut is mouthhooked attempts should be made to remove the hook instead of cutting the line.

 Do not hold the fish only by the cutting tail without supporting the head or body.



• Do **not** use large-mesh nets to land short Halibut. These nets cause tail-splitting which makes the fish more susceptible to infection.





Photo Credits: Kristine Lesyna and Travis Tanaka, CDFW

PROJECT CONTACTS

Travis Tanaka (Monterey Bay) Environmental Scientist <u>Travis.Tanaka@wildlife.ca.gov</u> (831) 649-2881 Miranda Haggerty (San Diego) Environmental Scientist Miranda.Haggerty@wildlife.ca.gov (858) 467-2015





Version 3. February 29, 2024.